### **European Valuer**

ISSUE N°30 JULY 2023





### Business valuation in times of crisis

Tbilisi, Georgia

### CONTENTS

EDITORIAL		
	The European Green Deal is almost done. A legally binding path for the decarbonisation of the Union's building stock	page 3
REAL	ESTATE VALUATION	
#01	Prudently Conservative Valuation Criteria – Are they prudent? Suzanne de Jong and Keith Lancastle	page 4
#02	Surging interest rates: Valuation doomsday or back to normality? Jean-Paul Loozen	page 5
#03	The impact of energy efficiency tax incentives and bank regulation on the Italian residential property market and on valuation practice Federica Selleri	page 6
BUSINESS VALUATION		
#04	Business valuation in times of crisis – A hospitality industry case study Nino Beraia	page 7
PLANT, MACHINERY & EQUIPMENT VALUATION		
#05	Green Deal decarbonisation of the building stock rides technical building systems  Ana Caldeira Martins	on

## The European Green Deal is almost done. A legally binding path for the decarbonisation of the Union's building stock

Deal would be done. We can now give a near-complete picture of the final outcome. It results from binding horizontal, all-sector EU energy efficiency and renewables targets combined with specific regulation for buildings.

The binding targets

Energy efficiency: a reduction of energy

consumption of 11,7% in 2030 compared to 2020 so that the EU's final energy consumption amounts to no more than 763 Mtoe.

predicted that the European Green

### Renewables: the share in energy from renewable sources in the Union's gross final

renewable sources in the Union's gross final consumption of energy is raised from 22% today to 42,5% in 2030¹.

These horizontal, all-sector targets are

decisive for the building sector because as buildings in the EU account for 36% of GHG emissions and 40% of energy consumption, the targets can never be met without major building energy consumption reduction and switch to renewables.

The binding target is on the EU, not on the member states, but in reality, the legislation gives the European Commission

enough teeth to ensure that:

job is done.

be so that all together they reach the binding EU target.
 Each member state meets its national target. If any country doesn't, the law empowers the Commission to "exercise its power at Union level", i.e., take the member state to Court if

necessary and impose fines until the

Each national target is what it needs to

- Building construction and renovation
- regulation

  The exemplary role of public bodies' buildings

  From the outset, this journal took the view that a lot was at stake here, because if gov-

ernments pulled back on their own obligations, how could they possibly impose radical change for the private sector and individual citizens? Failure here would have killed the whole building segment of the Green Deal and therefore, given the size of

Which is probably why in the end they came through, and the result is spectacular: Now as before, 3% of public buildings have to be energy renovated every year,

the segment, the Green Deal itself.

but until now it was just 3% of central government buildings and only to the modest level of energy performance laid down in existing EU law. Now, it's 3% of all buildings owned by public bodies: central government, regional and municipal, and the renovation has to be to nearly-zero energy building level.

For the first time, buildings rented by government from private sector landlords are covered. Public bodies will have to negotiate

with the owner, in particular when reaching a trigger point such as renewal of rental, change of use, significant repair or maintenance work, with the aim of establish-

ing contractual clauses for the building to become a nearly zero-energy building.

"For the private sector, ... until now, whatever the energy efficiency renovation obligation was, it only applied when the owner sovereignly decided

to undertake a major

**Obligations for** 

public and private

to be near-zero energy buildings.

all buildings,

renovation. That's over."

New buildings: Since 2021, they have had

# Minimum energy performance standards for existing buildings For the private sector, the single defining issue that separates twenty years of EU energy efficiency efforts from the Green Deal is that until now, whatever the energy efficiency renovation obligation was, it only applied when the owner sovereignly decided to undertake a major renovation. That's over. The Council of Ministers and the European Parliament are currently negotiating the relevant law, but their respective positions

are known and we believe the final compro-

For twenty years there has been an obligation on member states to impose energy performance certificates (EPCs) whenever a building is constructed, sold or rented, but the EPC classes are not harmonised. An EPC class "G" doesn't necessarily mean the same in Slovakia as in Slovenia. Now, across the Union, "A" is a zero-energy building, and "G" means the 15% worst-performing building stock in each country.

mise will not be far from this:

the 25% worst-performing stock to do so by 2034. Parliament wants the "G" stock to get to D. We expect a compromise.

For residential, Parliament wants the "G" stock to reach "D" by 2033, but the pressure on citizens and construction chains would be so great that we expect Council's position to prevail, as it is both very ambitious and more politically astute:

Residential apartments: The entire

building stock (not just 15%) must reach,

By 2040: a nationally determined value derived from a gradual decrease of the average primary energy use from 2033 to 2050 in line with the transformation of the residential building stock into a zero-emission building stock [by 2050]<sup>2</sup>.

No renovation obligation for those who

donated or converted after 1 January 2028, the buyer, landlord, beneficiary of the donation or converter has to renovate to EPC class "D" within five years of the sale, rental, donation

stay in their homes or inherit them.

For homes that are sold, rented,

By 2033: EPC "D" class.

Single family houses:

or conversion.

on average:

**Non-residential:** Council wants the "G" stock to go up one class level by 2030 and

Council threw in an obligation on each member state to end co-ownership requirements for unanimity decisions on building renovations. That's a major infringement of the Treaty principles protecting Europeans from too much Europe, but people don't worry much about seating arrangements when the house is on fire.

Rooftop solar installation<sup>3</sup>

There will be mandatory rooftop solar installation by end 2026 (new public and non-residential), end 2027 (existing public and non-residential) or end 2029 (new

The valuation profession now has what it needs to build on EVS 2020's extraordi-

of an existential threat.

residential).

smaller than 250 m<sup>2</sup> or with low solar potential (limited access to light, etc.)

This comes with further EU regulation

limiting the length of permitting for rooftop solar installations to a maximum of three months<sup>4</sup>. Another infringement of national and sub-national prerogatives in the face

Public and commercial buildings

The only real estate exempted is:

**Existing residential** 

- narily prescient Standard 6 on Valuation and Energy Efficiency and adapt valuation practice to the new normal.

  Michael MacBrien, Editor
- <sup>1</sup>There is also an indicative target of at least a 49% share of energy from renewable sources in the buildings sector in the Union's final energy consumption in buildings in 2030.

  <sup>2</sup> Council's original plan for 2040 was simply EPC 'B' class, but some governments opposed this because of the different levels of obligation caused by non-harmonised EPCs and great variations between the "15% worst-performing"
- The above wording is more flexible but still gets everyone to the church on time.

  3 No speculation involved here as Council and Parliament have converged.

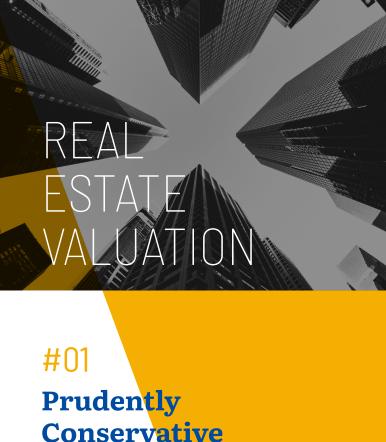
  4 Only one month for granting a permit for installation of solar energy equipment with a capacity

building stocks" in the different member states.

of 100 kW or less. On top of that, no reply from the permitting authority = permit considered as granted. One month also for installation of heat

European Valuer ► Issue n°30 ► July 2023

pumps below 50 MW.



### **Conservative** Valuation Criteria – Are they prudent?





•he Appraisal Institute of Canada <mark>(AIC) is</mark>

leagues, worked hard to advance the valuation profession on both sides of the Atlantic. AIC is committed to advancing the valuation profession nationally and internationally; the promulgation of high caliber valuation standards is a key part of that effort. In that light, AIC has, for over 20 years, authored the Canadian Uniform Standards Professional Appraisal Practice (CUSPAP).

CUSPAP is recognized across Canada as the preeminent standard for real property valuation, comparable with EVS, IVS and

The commentary of the European Valuation

USPAP in terms of rigor.

we have, in concert with our European col-

Standards Board on the "prudently conservative valuation criteria" ("PCVC") in the Capital Requirements Regulation currently in the EU legislative pipeline is one of a number of discussions focusing on the inclusion of "prudent value" or PCVC as one of the approaches that an appraiser / valuer could be asked to provide their client. As we understand, this concept is similar to the "mortgage lending value" that has been relied upon in some EU member states since the aftermath of the 2008-09 financial crisis. AIC has long had significant concerns with this approach and does not stand alone. Based on discussions with other appraisal

States - neither "prudently conservative valuation criteria" nor "mortgage lending value" would be well received in many parts of the world, nor is it a necessary inclusion for appraisers working in many markets.

bodies - including those from the United



{SWD(2021) 320} - {SWD(2021) 321} - {SEC(2021) 380}

FR

FR

consumers, we contend that the responsibility for that properly lies with lenders and the entities charged with regulating their conduct.

The concept of PCVC or mortgage lending value, calculating a future value (that may include a reduction from the current

While we empathize with, and fully support, the need to properly regulate mortgage lending to better protect marketplaces and

market value) to determine the appropriate amount of a mortgage or investment, is the responsibility of the lender or investor and, by extension, of the regulator(s) responsible for overseeing those activities. A requirement for an appraiser to apply prudently conservative valuation criteria unduly shifts the burden of liability to the

appraiser from those that stand to benefit from the transaction and therefore should properly carry it. This requirement would essentially see the valuer serve as a de facto guarantor of the value of the loan or investment, a level of risk exposure far beyond that which an individual appraiser

should reasonably undertake. "A requirement for an appraiser to apply prudently conservative valuation criteria unduly shifts the burden of liability to the appraiser

from those that

therefore should

stand to benefit from

the transaction and

properly carry it." The reputational risk associated with these types of provisions is also significant as the appraiser would face serious criticism if a future market were to fall below the reduced level represented by a PCVC calculation. After all, a market value is understood to be a 'spot value', not necessarily valid at a future date, whereas the presumption will surely be that a value predicated on PCVC was supposed to be 'devaluation proof' into the future, as it was "adjusted to take into account the potential for the current market price to be signifi-

cantly above the value that would be sustainable over the life of the loan" (future

And at a time when the profession, in a number of markets, is facing allegations of providing lower values due to biases, a requirement to provide such a subjective conclusion would counter efforts to reaffirm the fairness, impartiality and objectivity and hence reliability and trustworthiness of professional appraisers.

CRR Article 229(1)(b)(ii)).

Further, as we understand, the PCVC calculation relies very heavily on the analysis of historical data. An overreliance on historical data will not necessarily provide an accurate outcome. As we have seen during the COVID-19 pandemic and as a result of the geo-political events of the last two years, markets can become extremely volatile in a short period of time. According to the Canadian Real Estate Association, in Canada - a country known for the stability of its real estate - the national housing price index dropped by over 18% in a one-year period (January 2022 - January 20231). In such times, it is hard to imagine a statistical model anticipating such volatility.

"the PCVC calculation

relies very heavily

on the analysis of historical data. An overreliance on historical data will not necessarily provide an accurate outcome." Neither the profession nor the marketplace is well served by the expansion of this beyond the EU for the reasons noted above. In fact, we would submit that every effort should be made to dissuade the EU from their current course of action on this front.

be better served with a more holistic regulatory approach to mortgage lending. One example of this is the B-20 guideline employed by Canada's Office of the Superintendent of Financial Institutions (OSFI)<sup>2</sup>. Under the guidelines, Canada's federally regulated lenders must undertake a rigorous process that caps Loan to Value (LTV) rates, requires default insurance for high ratio loans, assesses current market values (determined by appropriate numbers of professionally prepared valuations) and requires individual borrowers to demonstrate a capacity and willingness to repay the mortgage loan. The current set of guidelines has been in place for

The marketplace, and the profession, would

over a decade and is widely credited as a key foundational element of Canada's housing market. In conclusion, AIC would encourage strident opposition to the inclusion of "prudently conservative valuation criteria" or "mortgage lending value" in future

editions of EVS or in valuation methodology. Including any such reference would only serve to codify its use and would place significant pressure on the profession outside of the EU to adopt what is,

with respect, a flawed approach to value determination. We stand ready to provide support and insight to our TEGOVA colleagues as and when appropriate.

1https://www.crea.ca/housing-market-stats/canadian-housing-market-stats/ national-price-map/


<sup>2</sup>https://www.osfi-bsif.gc.ca/Eng/fi-if/rg-ro/

gdn-ort/gl-ld/Pages/b20\_dft\_let.aspx Suzanne de Jong AACI, P. App and Keith Lancastle AACI (Hon.) are respectively President 2022-23 and Interim CEO of the Appraisal

European Valuer ► Issue n°30 ► July 2023



Valuation <mark>doomsday or</mark> back to normality?



materials cost, rising interest rates for both mortgage loans and commercial real estate investment or development loans:

Some say the recipe for a doomsday collapse in values is there. Actually, in terms of cost of debt we are returning to some form of normality while the real issue is elsewhere. Older readers will remember that a few decades ago

both inflation and interest rates were double-digit, and still the property market was

operating, transactions took place and properties were developed, albeit under the market parameters and constraints of the time. We are exiting a period of base risk-free interest rates kept at zero or negative

levels by the European Central Bank. This intervention had a virtuous intent: to support economic growth with whatever

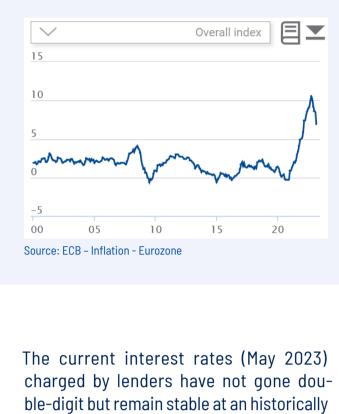
it takes, by lowering the cost of financing for private sector investments, encouraging consumption and lowering the cost of public debt and hence supporting public spending for the same purposes. At best this policy prevented recessions, but it did not fuel real economic growth. That is the main issue today: while the war in Ukraine kick-started European inflation by triggering an upsurge in energy prices on the international markets, the concept

of Time Value of Money could not but come back into force after a temporary period

of 'artificially low' interest rates, and the strong correlation of movements between interest rates and inflation has once again been confirmed, as can be seen in the graphs below. Loan for house purchase, total

05

Source: ECB - Interest rates - Eurozone



reasonable and mid-range level. In that sense they have gone back to normality. The core of the matter for property valuers is elsewhere: the rise in interest rates is not generated by economic growth and accordingly is not offset by an increase in wages or a significant GDP progression.

In that context, the affordability of the cost of financing then becomes the real cause for concern: in the residential property market it is obvious that a 31% increase of monthly debt service, from 960 EUR

to 1.256 EUR(1) is preventing some households from acquiring larger properties or affording increasing purchase prices. This has to have a negative effect on property market demand and transaction price levels, although it supports the rental market. It is not that simple though, as there's a flip-side: for private investors the annual return from equities, be it bonds, shares or

financial deposits, is in the vast majority of cases lower than the general inflation, hence the assurance of losing investment capital value in real terms. This is illustrated by the following figure comparing nominal and real (after deduction of inflation) rates of the government bonds in Germany as an

example of this pan-European trend:

-4 -6

0.43 Source: Epra Periodic returns from annual rental income

in the residential market are also affected by the same phenomenon despite the lingering hope – some say speculation – of protecting the capital value via resale in the mid- to long term, hence residential property investments for rental purposes

The same move towards 'tangible' assets was already true during the period of abnormally low interest rates of recent years, with a dramatic increase in mortgage loan volumes in banks' balance sheet assets, from 50 billion EUR in 2000 to 240 billion

EUR in 2021 in Belgium (Source: BNB):

Stock of domestic mortgage loans on banks'

are still taking place.

200 150 100 € billion (right-hand scale) % of total assets

In that Belgian market I know the best, residential values - depending on location and type of properties – either remained steady or slightly eroded in 2022, no doomsday thus, while there has nevertheless been a market slowdown with a decrease in the number of transactions and usually a longer period of pre-transaction marketing.

cannot just extrapolate comments to other Eurozone jurisdictions as a simple general rule for the impact of inflation and higher interest rates: as we all know, local market conditions and practices vary - especially the level of property-related household indebtedness and the analysis of how values behave has

to take this into account:

Source: Deloitte Property Index; Hypostat 2021

Unsurprisingly, commercial real estate has been affected in a way similar to residential assets: higher interest rates on the one hand, and higher Return On Equity (ROE)

178.5% - 173.5%

expectations to cope with inflation on the other, have driven up the weighted average cost of capital (WACC), not to speak of lenders being more cautious in terms of Loan to Value and Loan to Cost ratios. In Western Europe this translates into higher investment yields, leading to negative value adjustments:

Commercial prime property yields Belgium as an example - Source: CBRE One notes that the increase in yields has brought values back to a historically 'midrange' and 'reasonable' level rather than confirming a market crash. Very much as in residential markets, the core of the matter lies in the affordability and sustainability of property cash flow generation. Demand for business space is not drying up, however take-up volumes

are lower than they used to be, and decision making is often delayed due to economic uncertainty. "One notes that the increase in yields has brought values back to a historically 'mid-range' and 'reasonable' level

rather than confirming

If we simplify the value as a ratio between rental operating income and investment

a market crash."

yield, owners cannot control market driven yields and the relevance of asset management performance thus comes back with full force. The effect of poor asset management on values has in recent years often been compensated by yield compression, a convenient smokescreen. Owners with above-average efficiency and results in all aspects of asset management will now stand out as the ones managing to prevent or slow down any decrease of value of their commercial real estate properties. (1) A 200.000 EUR loan amortised over 20 years

with a fixed interest rate of 1,45% or 4,5%/year.

founding partner of Andersen Real Estate and Deloitte Real Estate Belgium & Europe, Middle East & Africa. He is the former practice director for Europe and North America. He is the academic director of the post-graduate Executive Programme in Real Estate of the Solvay Business

**Jean-Paul Loozen** CF FRICS is the

School of the Free University of Brussels, and the Chairman of the Board of BELGAVAL, the new Belgian Property

**European Valuer** ► Issue n°30 ► July 2023

Valuers National Association that recently joined TEGOVA.



### The impact of energy efficiency tax incentive<mark>s and bank</mark> regulation on the Italian resi<mark>dential</mark>

property market and on valuation practice



introduced a new form of tax incentive for renovation work that improves the energy efficiency of buildings by at least two rating levels, raising the tax credit for expenses

converted into Law 77 of 17 July 2020

### incurred from 1 July 2020 to 31 December 2021 to 110%. Another key innovation was the possibility to benefit from an invoice discount and/or unlimited transfer of the accrued tax credit. The main works, known as "leading works",

and/or horizontal walls of the building and the replacement of existing winter heating systems with common systems in apartment buildings - or autonomous systems in single-family homes. If at least one of these leading works is carried out, the costs incurred for further energy efficiency works, known as "secondary works" are also eligible for tax benefits. These include the replacement of windows and doors, the installation of photovoltaic systems, electric charging stations, etc. The combination of leading and secondary works helps achieve the two-step increase in energy rating. regulatory framework is mainly

ciations, limited to the part designated as changing rooms. Taxpayers may spread the tax credit over five years, convert it into a discount in advance from the suppliers of goods and services (as an invoice discount) or alternatively monetise it in advance in the form of a credit transfer. Subsequent regulatory changes have extended the deadline to 31 December 2023 for apartment buildings and to 30 September 2023 for single-family homes (which, however, must have carried out 30% of the works by 30 September 2022). They have also reduced the rate from 110% to 90% for the year 2023, except in the case

of apartment buildings in which the works have been agreed by 18 November 2022 and the CILAS ("Notice of Commencement of Works") submitted by 31 December 2022. For the years after 2023, tax relief is still provided for apartment buildings, but with rates decreasing to 70% and 65% for

the years 2024 and 2025 respectively.

"The possibility of carrying out renovation and energy efficiency works using these forms of incentive has been the key to the success of the initiative, generating considerable excitement in the sector and a large volume of enquiries to all

market reacted After an initial year of reduced activity pending administrative clarifications and simplifications, the tax credit system has attracted considerable interest both among private individuals and economic operators in the building sector and among financial intermediaries and large companies, which were in a position to purchase and subsequently deduct the tax credit. The possibility of carrying out renovation and energy efficiency works using these forms of incentive has been the key to the success of the initiative, generating considerable excitement in the sector and a large volume of enquiries to all operators involved in the process, professionals and companies providing technical services, constructi companies, credit institutions, consulting companies and general contractors in the energy sector.

According to a study by Nomisma, the overall

oped properties, assuming that all subject property units were in the lower energy rating categories, was expected to exceed EUR 7 billion, and an environmental impact assessment projected a total reduction of CO, emissions of residential buildings accounting for an average of 40% of the total and peaking at up to 70% in large cities - estimated at 1.42 million tonnes.

However, in practice this measure, which has now been in force for three years, has so far only affected 1% of Italy's housing stock, approximately 400,000 housing units, and these were not always those requiring urgent works because of their

high environmental impact.

**Impact on** property valuation The energy performance certificate's energy efficiency rating plays an increasing role in determining the property's market value. It is therefore desirable for valuers to verify

analysis that the comparables have been appropriately valued based on their characteristics, it is preferable that data from properties with the same energy efficiency rating be used as terms of comparison in applying the valuation methodologies. If, however, it is necessary to indirectly determine the incidence of energy efficiency in establishing a property's market value, this can be done by estimating the costs for the necessary transformation to make properties with different physical characteristics in the same market segment comparable:

> (i) the necessary costs of the investment to improve energy efficiency

> (ii) discounting the monetisation of the energy savings and/or the higher profits generated by the investment in improving energy efficiency over

for a higher energy rating;

its useful life.

will have to achieve the same ratings but three years earlier, and all new buildings will have to be zero-emission as of 2028. In this regulatory environment, and in the absence of high-impact incentives like the Superbonus, the market will tend to create clearly delineated market segments

between zero-emission new-build properties, those with energy ratings that do not require upgrading, and the remainder, which will fall within the 15% of the national housing stock with the worst energy efficiency, i.e. those that in the future will be

rated "G".

in the absence of high-impact incentives like the Superbonus, the market will tend to create clearly delineated market segments between zero-emission new-build properties, those with energy ratings that do not

require upgrading, and

The requirements

of credit institutions

According to the latest report by ENEA (the Italian Agency for New Technologies, Energy and the Environment), approxi-

the remainder."

The EPC is thus becoming an essential document when granting new loans, while those that are already mortgaged will require access to public databases, such as ENEA's SIAPE, in order to acquire information on any subsequent energy upgrades. 110%

In this regulatory and market environment, credit institutions are particularly attentive to buildings' energy efficiency for the sustainability of their value over the life of the loan, as required by the Basel III agreements taken up in in the current revision of the Capital Requirements Regulation. Italian banks have therefore accelerated the process of collecting data on buildings' energy efficiency to comply with regulatory obligations and identify properties that could see a significant reduction in value over time in the absence of measures to

**Increasingly** competent valuers equipped with IT tools on buildings' energy performance

agreement), and thus after the exp<mark>ert</mark> report required for the loan. In cases where there is no EPC at the time of the valuation or if it is not available, in order to maximise information on the energy performance of the property provided as collateral, Italian banks are beginning to offer their customers the additional service of preparing the EPC. In Italy, a specific qualification is required to be able to produce EPCs, but the profile of the technical professional who can obtain this qualification matches that typical of the property valuer.

support that valuation companies provide through appropriate databases of properties' features, including energy efficiency, and suitable tools for identifying market trends and the impact of energy factors in properties' market value. <sup>1</sup>The market segment represents the basic unit of the property market. It is the unit that cannot be further broken down in the property market's economic analysis/valuation.

### consist of thermal insulation of the vertical

### targeted at residential buildings, as the potential beneficiaries of the concessions are apartment buildings, individuals, public housing institutions or housing cooperatives, voluntary associations, non-profit organisations, and amateur sports asso-

operators involved." How the

### economic impact of the Superbonus on the economy amounted to EUR 195.2 billion, with a direct effect of EUR 87.7 billion, an indirect effect of EUR 39.6 billion, plus EUR 67.8 billion from related activities. Overall, the increase in the value of redevel-

the effect this characteristic has on market prices, preferably through the comparative method that can be employed on the basis of a survey relating to the same "market segment<sup>1"</sup>; where possible, where there is reasonable certainty from the price

The marginal price of the energy efficiency characteristic represents the total price change corresponding to the increase in an energy rating. This marginal price, calculated according to the principles set out above, is therefore based on the valuation

of the works that allow the unit change of

Energy efficiency produces quantifiable economic benefits in terms of savings in running costs, which can be reflected in

Energy efficiency is also a factor that can ensure the sustainability of value over time, thus improving the property's long-term

The European Commission's Proposal for an **Energy Performance of Buildings Directive** (EPBD) stipulates that existing residential buildings will have to achieve energy performance certificate (EPC) rating "F" by 2030 and E by 2033, while other buildings

an energy rating.

the property's capital value.

sustainable value (LTSV).



improve their energy efficiency. an essential document when granting new loans"

mately 74% of Italian homes have energy ratings below D; specifically 34% are rated G, 23.8% "F" and 15.9% "E" 2. "The EPC is becoming

Super Bonus

of real estate used to secure loans, the contracting financial institutions also like valuers - given their expertise and qualifications - to produce both the valuation and possibly also the energy certification of the property provided as collateral; this makes the process smoother and more efficient, and enables banks to offer their customers a wider range of property-related services. In the EU, an EPC is a necessary prerequisite for buying, selling and renting property. In Italy, it is a service to be paid for by the property owner, and is often

produced by the owner's valuer just before the sale/purchase (or signing of the rental

We also note that in relation to the valuation

Against this backdrop of an increasing number of complex factors to be considered in drawing up a property valuation report, it is important to make use of the

<sup>2</sup>When implementing the revised Energy Performance of Buildings Directive, Italy will have to adapt its EPC structure. In particular,

the "G" rating will have to correspond to the 15% worst-performing building stock, which means

**European Valuer** ► Issue n°30 ► July 2023

that a lot of current Gs will become "F".

of the European Valuation

Standards Board.

Federica Selleri MRICS REV is Vice President of ASSOVIB, the Association of Property Valuation Companies (Italy) and Member

#04 Business valuation in times of crisis -A hospital<mark>ity industry</mark> case study Nino Beraia e live in times of colliding crises and high volatility of financial markets that significantly impact business valuation practice, even more so in small countries like Georgia with civil unrest and economic turbulence deriving from regional conflict and with local currencies under strong Euro and Dollar market influence. There are three main drivers of business value: expected cash flows, risks connected with these cash flows, and growth rate. A hospitality industry case study of a five-star hotel can help us see how these components are changing in the current situation of especially high uncertainty. 2019, the hospitality market was booming, but by early 2020 it was in almost full shutdown with high uncertainty. 2021 was a year of insignificant progress, while 2022 brought a slow but steady recovery, expected to continue in 2023. Valuers of all types of business must focus on income, suppliers and operational activities. For a hotel, this gives: 1. Income - What impact will a change in external economic factors have on demand in this particular segment? How will the changes affect demand? Suppliers - delivery times and availabil-2. ity of goods and services. The Covid-19 period has particularly affected logistics, now war in the region makes it worse and more complex. 3. Operational activities - Covid morbidity affected the personnel working in the hotel, limiting working hours and productivity. In Georgia, hotels were unable to recoup their skilled workforce after the temporary closure. Table 1. Performance indicators of 5\* hotel in Batumi, Georgia, seaside city. Hotel 2019 2020 2021 **Occupancy** 67% 21% 30% rate% Average room \$ 101.91 \$76.43 \$80.00 Rate USD **Number of** 61320 61320 61320 available rooms (year) **RevPAR** (revenue per \$ 68.28 \$ 16.05 \$ 24.00 available room), USD Number of 18396 41084 12877 occupied rooms (year) **Room income** \$ 4,186,911 \$ 984,204 \$ 1,471,680 (ex VAT) 2020 and early 2021 turned out better than expected: a number of hotels in Georgia were converted to "covid hotels" and received income from the government; others took special measures to maximise revenue, namely: Special prices for regular customers Creation of corporate packages Discounts for long-term bookings Corporate events Special offers for international organisations, etc. The record high occupancy rates expected for 2022 have no correlation with high incomes, being solely due to the influx of war refugees. To gauge the hotel's future income streams we used OECD1, International Monetary Fund<sup>2</sup>, and UNWTO (The World Tourism Organization) projections. At end 2020 they indicated that recovery of the hospitality sector was expected for 2023, but at end 2021 it was shifted to 2024. The second factor affecting the company's value is the risks associated with cash flow. In this model we used the CAPM (capital assets pricing model) component of WACC (weighted average cost of capital) to derive the cost of equity capital. The risk-free rate and equity risk premium (ERP) are key inputs used to calculate the cost of equity capital in the context of the CAPM and other models used to develop discount rates. In Georgia we do not have high maturity Government bonds and as a rule the risk-free rate is calculated as a sum of a risk-free rate of AA rate countries and country risk. Before 2020 valuers were using so-called "spot" risk-free rates as a component of their cost of equity capital estimates, but the Covid-19 crisis caused us to question whether this approach was still reliable. The figure below shows high volatility of the Daily Treasury Long-Term Rate: 14 12 10 6 4 2 0 December December December December Fe bruarv 2020 2021 2022 2023 2018 2019 -10 yr Source: http://www.treasury.gov/resource-center/data-chart-center/ interest-rates/Pages/TextView.aspx?data=yieldYear&year=2023 The reason for the sharp decline of risk-free rates in year 2020 was the response of major central banks to the crisis and the introduction of one of the most prominent forms of unconventional monetary policy - quantitative easing ("QE") - and the significant expansion of central bank balance sheets by which central banks try to bring consumer price inflation up to their respective target levels (typically around 2%). After December 2021 major central banks continued to raise interest rates to tame high inflation which reached record high levels in some countries (70-year record high for Germany). There is a hope that interest rates will stop rising in 2023 as long term inflation expectations are 2,4% for the U.S. and 2,8% for Germany as of January 1, 2023. "Before 2020 valuevrs were using so-called "spot" risk-free rates as a component of their cost of equity capital estimates, but the Covid-19 crisis caused us to question whether this approach was still reliable." Total Assets Held by Major Central Banks Over Time ssets Held by Central Banks (in USD trillions \$15.0 \$10.0 Source: Capital IQ, FRED Economic Data, Bank of England, Bank of Japan and European Central Bank. To avoid significant calculation inaccuracies, we rely on the recommendations published by Krall (former Duff & Phelps) to use the so-called normalised risk-free rate. Current recommendations are to set the rate at  $3.5\%^3$ . Another risk-free rate component, Georgia country risk, also changed drastically: from 2.91% at end 2020 to 5.19% at end 20224. Interestingly, in 2008 when Russian tanks were just 30 km from the capital Tbilisi, the county risk did not change a bit, while the invasion of Ukraine in 2014 caused a sharp rise in Georgia country risk, meaning that our country is too small to influence anything, but a change in the regional equilibrium affects it a lot. The third component of CAPM is ERP which ranges from 3.5% to 6%. Kroll's current recommendation is 6% (see table below). October 18, Normalised 2022 20-year U.S. 3.50% - UNTIL 6 **ERP** Treasury **FURTHER** yield **NOTICE\*** June 16, **Normalised** 2022 20-year U.S. 3.50% 5.5 RF - October 17, Treasury 2022 yield **Normalised April 7, 2022** 20-year U.S. - June 15, 3.00% 5.5 RF **Treasury** 2022 yield\* December 7, Normalised 2019 20-year U.S. 2.50% 5.5 **ERP** - April 6, **Treasury** 2020 yield Source: https://www.kroll.com/-/media/cost-of-capital/kroll-userp-rf-table-2022.pdf Kroll recommends using the spot 20-year U.S. Treasury yield as the proxy for the risk-free rate, if the prevailing yield as of the valuation date is higher than our recommended U.S. normalised risk-free rate of 3.5%. As an example, in the Eurozone: December 2019 2% 4.5% to 5.0% March 2020 5.5% to 6.0% 2% **April 2021** 2% 5.5% to 6.0% November 2021 1.50% 5.5% to 6.0% Higher of October 2022 5.5% to 6.0% 3.0% or spot\* Higher of January 2023 5.5% to 6.0% 3.0% or spot\* \* Spot 15 year German government bond yield as the proxy for the risk-free rate, if it is higher than the recommended normalised Another component of CAPM, beta, shows the following dynamics, which are perfectly logical: during Covid beta exceeded the average market level, returning to normal in 2023: Beta, Hotel Industry, Emerging countries 1,6 1,4 1,2 0,8 0,6 0,2 2018 2020 2021 2022 unlevered beta le vere d be ta https://pages.stern.nyu.edu/~adamodar/New\_Home\_Page/data.html Georgian hotel industry WACC calculations showed an around 1% WACC increase from 2019 to 2020, the figure remaining almost the same in 2021, but compared with 2019 in 2023 the value increased by a stunning 3% (WACC after tax in USD). This will have major impact on the value of the company. "Georgian hotel industry WACC calculations showed an around 1% WACC increase from 2019 to 2020, the figure remaining almost the same in 2021, but compared with 2019 in 2023 the value increased by a stunning 3% (WACC after tax in USD). This will have major impact on the value of the company." For the valuation as at 31.12.2020, a model for calculating the company's net cash flow for the next period was developed, by which the pre-crisis level of hotel occupancy and the pre-crisis average price of a room were projected to be reached in 2023. But in the 31.12.2021 model, those levels were moved forward by a year. Many questions remain concerning development of future cash flows for the 31.12.2022 valuations: What is the prognosis of global organisations for this industry? Should we rely on the very high incomes of 2022 or is it better to normalise the forecasted 2023 cash flow; etc. Calculations showed that the value of a five-star hotel in Batumi by the end of 2020 decreased by 23% compared to 2019, followed by recovery in 2021. If we look at CBRE Hotel Advisory research, change in value is clearly consistent with the average trends in this area: FIGURE 2: COVID-19 VALUE IMPAIRMENT DATA SERVICE LEVEL CHAIN SCALE 0.0% -5.0% -10.0% -30.0% - Full Service -35.0% - Urban / Resort - Non-Urban / Re "When calculating the value of a company under conditions of high uncertainty, it is advisable to use several scenarios and then weigh the results as EBVS mandates." My recommendations for business valuers in situations where external economic factors change dramatically: Attention should be given to forecasting future cash flows, which change significantly. Risks associated with cash flows also change significantly: one of the approaches is to use normalised risk-free rates of AA risk countries, keeping in mind that average market risk is cyclical. As for the beta coefficient, there are various sources and they should be used with a certain caution. When calculating the value of a company under conditions of high uncertainty, it is advisable to use several scenarios and then weigh the results as EBVS mandates: 6.3.1.13 Depending on the specific circumstances and uncertainties related to the subject business, industry and economy, the sensitivity analysis may be applied to test the DCF result based on the change of key assumptions used in the projections (for example, change of growth rate, margins, discount rate, residual growth, etc). 6.3.1.14 Apart from the sensitivity analysis, it is also possible to develop several cash flow scenarios (for example, most pessimistic, most probable, the most optimistic), particularly if this type of analysis is stated in the terms of engagement. EBVS 3: The Valuation Approaches and Methods I would like to conclude by citing an unknown author: "A company's valuation tells you more about the analyst than the company"<sup>5</sup>. 1http://www.oecd.org/coronavirus/policyresponses/rebuilding-tourism-for-the-futurecovid-19-policy-responses-and-recoverybced9859/ <sup>2</sup> https://www.imf.org/external/pubs/ft/ fandd/2020/12/impact-of-the-pandemic-ontourism-behsudi.htm <sup>3</sup>https://www.duffandphelps.com/insights/ publications/cost-of-capital 4http://people.stern.nyu.edu/adamodar/pc/ datasets/ctryprem.xls <sup>5</sup> Mark Kantšukov (Estonia), Priit Sander (Estonia), Value in the eye of the beholder: a survey of valuation practices of Estonian financial professionals Nino Beraia PhD MRICS REV is President of the Independent Valuers Society of Georgia and Member of the European Valuation Standards Board. **European Valuer** ► Issue n°30 ► July 2023



Ana Caldeira Martins

The European Green Deal conjures up a picture of frenetic building shell renovation activity, but in fact the Deal won't get done unless there's also a step change in deployment of

modern technical building systems. Ana Caldeira Martins explains how the Green Deal's building legislation provides for this and helps valuers distinguish

uildings account for 36% of EU GHG emissions and 40% of final energy consumption, so the European Green Deal depends more than anything else on their decarbonisation. Construction and renovation of the building shell are of course determinant, but no less so than the

what works best.

Deal, the EU Energy Performance of Buildings Directive (EPBD), sets out the minimum requirements applicable to the design and renovation of buildings and presents the method of determining their energy performance. In buildings, the architecture and construction materials are decisive in determining the energy needs for thermal comfort and lighting. The HVAC and lighting installations in buildings are designed to meet these needs. There are also other installations that consume energy, such as mechanical

access (lifts and escalators) and security

and safety systems.

One of the pillars of the European Green

buildings' technical installations.

The energy class of a building, expressed by the numerical indicator of primary energy use in kWh/m<sup>2</sup> per year, is recorded in a document known as the energy performance certificate (EPC). This indicator is determined on the basis of calculated or actual energy consumption and should reflect typical energy consumption for heating and cooling of spaces, domestic hot water, ventilation, in-built lighting installations and lifting systems, as well as other technical building systems. In the image below, which represents energy

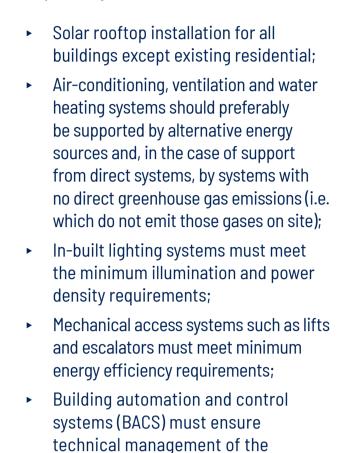
performance levels, the classification "A" should correspond to buildings with zero

emissions, while the classification "G" corresponds to the 15% worst-performing buildings in any given EU member state. "A" and "G" are the only two classes that have been harmonised in the European Commission's Proposal for a Directive and they are unlikely to change, as neither the Council of Ministers nor the European Parliament have amended this aspect.

Levels of energy performance

Source: REHVA, Federation of European Heating, **Ventilation and Air Conditioning Associations** 

imposed by the Directive include:



operation of all the building's

building digitisation solutions;

charging system infrastructure.

and mechanical access systems.

EN 15232

applied

2025

EN 15232

Type of

equipment

Date requirement

equipment, including rationalisation of energy use, through incorporating

Buildings must have electric vehicle

By way of example, the two tables below, taken from the Portuguese transposition of the previous EPBD, show the minimum energy efficiency requirements for BACS

Minimum energy efficiency requirements for BACS systems, according to Standard

The technical installation measures

Entry into force of Class B this decree As of 1 January

Minimum energy efficiency requirements for BACS systems, according to Standard

**Minimum** 

efficiency

Methodol-

ogy

energy

class

class

Class A

**Energy efficiency** 

IS0 Lifts В 25745-2 IS<sub>0</sub> Hydraulic lifts C 25745-2 **Escalators** IS0 and moving Α 25745-3 walkways Technology comes alongside and very

often ahead of legislation, offering various solutions to achieve these objectives.

"Solar photovoltaic

amongst the available

equipment for passive

energy production."

Energy

generation

panels stand out

Solar photovoltaic panels stand out amongst the available equipment for passive energy production. Energy produced by conversion of the solar energy hitting the photovoltaic panel composed of semiconductor materials, by means of the photoelectric effect on the photovoltaic cells. The electricity produced by the solar panel generates direct current (DC) which is converted into alternating current (AC) through an inverter. In this way, the electricity may be used by domestic appliances, whether consumed directly or injected into the grid, or be stored in solar batteries for later consumption. There are different types of photovoltaic cells, depending on the nature and characteristics of the materials used. The most widespread technology currently on the market relies on crystalline silicon, which in turn is subdivided into poly-crystalline and mono-crys-

talline. There are also other types of solar panels, such as thin-film panels, which can easily be incorporated into other components, such as tiles, glass, stonework, etc. Depending on the material used, we may find thin-film panels of amorphous silicon (a-Si), cadmium telluride (CdTe), copper, indium, gallium and selenium (GIS/CIGS) or organic photovoltaic cells (OPC). Whatever the solution, the aim will be greater production of passive energy incorporated in the design and orientation of the building.

OFF GRID

systems

Passive HVAC

Passive heating and/or cooling systems use alternative energy, including equipment powered by geothermal energy, free energy from the ground, aerothermal energy drawing on existing thermal energy in the air, or solar energy based on using solar radiation to heat water. The equipment available on

the market is briefly described below:

Solar thermal collectors for heating and domestic hot water (DHW): These

systems comprise the solar panel, the hot water accumulation tank, the pumping system and the respective piping and accessories. The operation

ON GRID

### of this system is based on solar radiation which, on hitting the solar collector, heats the solar fluid which will heat the water inside the tank. This system may be supported by active heating systems such as heat pumps; Geothermal energy systems: Heat pumps for heating, cooling and domestic hot water using geothermal energy. The geothermal energy systems consist of capturing free energy from the ground, benefiting from a constant temperature of approximately 16°C throughout the year; Aerothermal energy systems: Heat pumps for heating, cooling and DHW using aerothermal energy. Aerothermal energy is a renewable energy which draws thermal energy from the air and transfers it inside the home to provide heating, cooling and domestic hot water, depending on the level of comfort needed in the home. **Heat pumps**

Heat pumps are an efficient way of improving the energy efficiency of air conditioning equipment. They can also be used to replace boilers, as they can provide hot water for heating systems and domestic hot water at similar temperatures. Their operation is based on the application of a refrigeration cycle, a highly energy-efficient system. Heat pump units are characterised by the circulation of a fluid (refrigerant gas) in a closed system, achieved by means of its expansion in the expansion valve and subsequent compression taking place in the compressor. Energy exchange occurs in the coils found in the system

(condenser and evaporator).

EXPANSION VALVE

REFRIGERATION CYCLE

**EVAPORATOR** 

In the evaporator there is an exchange of energy between the refrigerant and the environment through the process of heat transfer by cooling the space. In the condenser the process is the inverse, releasing heat to the environment and heating it. In the image on the left we can see the representation of the described

The energy efficiency of a heat pump unit is defined by its ability to generate the same amount of energy for cooling or heating

The terms COP (Coefficient of Performance) and EER (Energy Efficiency Ratio) define the heating and cooling efficiency of heat pumps. Their result is determined by the ratio of heating or cooling provided by a heat pump unit to the amount of electric-

refrigerating cycle.

with fewer natural resources.

ity supplied to generate it.

COMPRESSOR

### Heating capacity (kW) COP = -Consumed energy (kW) 4 (kW) 1(kW)

and engineering services contributing to the economical, safe, and energy-efficient operation of technical building systems. The automation system must ensure: continuous, comparative monitoring,

> recording and analysis of buildings' energy consumption and energy

on actual or potential energy

communication and interaction between all the technical systems.

performance;

efficiency, so as to obtain information

reduction of GHG emissions. The paradigm shift we are seeing will undoubtedly have a transformational impact on the building sector, with new architectural and construction solutions and technical installations very different

passive systems for producing electricity and storing the energy produced." <sup>1</sup>That is why the Directive allows for exemption

### Cooling capacity (kW) Consumed energy (kW) $\frac{4 \text{ (kW)}}{1 \text{ (kW)}} = 4$

its EER is also 4.0.

That is, if a heat pump delivers 4 kW of heat with 1 kW of electricity supplied, its COP is 4.0. Similarly, if a heat pump delivers 4kW of cooling with 1 kW of electricity supplied,

The higher the COP and EER, the higher the

Apart from very high energy efficiency, heat pumps also have the advantage of not

energy efficiency of the equipment.

emitting greenhouse gases on site.

"The energy efficiency

of a heat pump unit is

defined by its ability to

of energy for cooling

or heating with fewer

natural resources."

generate the same amount

and control systems - BACS In larger buildings, BACS are a priority system for ensuring energy efficiency by

rationalising energy consumption. BACS encompass all the equipment, software

**Building automation** 

By implementing these measures, we can achieve zero consumption, or ZEB (zero energy building) in new buildings and radical improvements in existing ones. How to achieve zero energy consumption or, even better, make the building a net energy producer? By using passive systems

for producing electricity and storing the energy produced. In cases where passive HVAC systems are not sufficient for the thermal needs of the building, heat pump units can be used, characterised by high energy efficiency and zero GHG emissions on site. For the remaining technical installations, the same actions should be undertaken, considering their greater efficiency

increasingly popular solution in the EU is Renewable Energy Communities (REC's)2: the sharing of clean energy by a group of citizens and public and private institutions at advantageous costs with significant

But there may be limitations to the production of energy in a building determined by its architecture and available solar exposure area<sup>1</sup>, among others. One

and lower energy consumption.

Similarly, asset valuation must support and meet the needs of the various stakeholders with assurance and the ability to understand the consequences of the ongoing changes.

from those of today.

"How to achieve

zero energy

consumption

or, even better,

make the building

- a net energy producer? By using
- from the rooftop solar installation requirement for buildings with low solar energy potential.

<sup>2</sup>Promoted by the revised Renewable

**Energy Directive** 

Ana Caldeira Martins REV-PME is a member of the European Plant, Machinery & Equipment Valuation Standards Board.

**European Valuer** ► Issue n°30 ► July 2023

- decarbonisation of the building stock rides on technical building sy<mark>stems</mark>



To contribute an article or to send a letter to the editor commenting on one, contact info@tegova.org

**Editor: Michael MacBrien** 

www.tegova.org